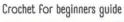
Crochet For Beginners Guide: How To Crochet, Crocheting Stitches & Learn To Crochet

Have you ever been inspired by the intricate patterns and versatile designs created with crochet? Crocheting is not only a practical skill but also a creative outlet that allows you to make beautiful and unique pieces. Whether you want to create cozy blankets, trendy scarves, stylish bags, or adorable amigurumi, crochet can be a wonderful hobby to develop.

Crochet may seem intimidating to beginners, but with the right guidance and a little practice, anyone can learn this craft. In this comprehensive guide, we will provide you with all the necessary information you need to get started on your crochet journey. From understanding the basic tools to mastering essential stitches, we've got you covered.

Getting Started: Essential Crochet Tools

Before diving into the world of crochet, it's important to familiarize yourself with the essential tools you'll be working with:





Crochet for beginners guide, how to crochet, crocheting stitches, learn to crochet

by Dancing Dolphin Patterns(Kindle Edition)

 $\bigstar \bigstar \bigstar \bigstar 5$ out of 5

Language : English
File size : 16223 KB
Text-to-Speech : Enabled
Screen Reader : Supported
Enhanced typesetting : Enabled
Print length : 68 pages

- A crochet hook: This is the primary tool you'll use to create your crochet stitches. Hooks come in various sizes, and the one you choose will depend on the type of yarn you're working with and the desired outcome.
- Yarn: Choose a soft and manageable yarn for beginners. Start with a medium-weight yarn and experiment with different colors to bring your projects to life.
- Tapestry needles: These needles are used for weaving in loose ends and sewing together crochet pieces.
- Scissors: A good pair of scissors is essential for cutting your yarn and trimming loose ends.
- A stitch marker: This handy device helps you keep track of your stitches, especially when working in rounds.

Learning The Basic Stitches

Now that you have your tools ready, let's dive into the basic crochet stitches. There are four foundational stitches you need to learn:

- Chain Stitch (ch): This stitch forms the foundation for most crochet projects.
 It's created by making loops with the yarn and passing the hook through them.
- 2. Single Crochet (sc): This stitch creates a solid, dense fabric. It involves inserting the hook into a stitch, pulling the yarn through, and completing the stitch.

- 3. Half-Double Crochet (hdc): This stitch is slightly taller than the single crochet and creates a looser fabric. Mastering this stitch allows you to experiment with different textures in your crochet projects.
- 4. Double Crochet (dc): This stitch is taller than the half-double crochet and is great for creating a lacy or openwork effect in your projects. It's commonly used in shawls, blankets, and doilies.

Once you feel comfortable with these basic stitches, you can start exploring various crochet patterns and experimenting with different techniques. There are countless stitch combinations and pattern options to choose from, allowing you to unleash your creativity and personalize your projects.

Building Your Crochet Skills

Learning new crochet skills and techniques is an ongoing process. As a beginner, it's important to start with simple projects and gradually challenge yourself with more complex patterns. Here are a few tips to help you build your crochet skills:

- Start with small projects: Begin with small and quick projects like dishcloths or coasters. These projects will help you practice your stitches and gain confidence.
- Follow tutorials: There are numerous crochet tutorials available online, including video tutorials, blogs, and e-books. Choose a reliable source and follow step-by-step instructions to master new techniques.
- Join crochet communities: Engaging with other crochet enthusiasts can be a great way to learn and get inspired. Join online forums or local crochet groups to connect with fellow crafters.
- Experiment with yarn and colors: Don't be afraid to try new yarn types and colors. This will help you become familiar with different materials and expand

your creativity.

Common Crochet Troubleshooting

As a beginner, you may encounter some challenges along the way. Let's address a few common crochet troubleshooting issues:

- Uneven tension: Inconsistent tension can result in uneven and distorted stitches. Practice maintaining an even tension by working on small swatches before starting larger projects.
- Confusion with patterns: Crochet patterns can be overwhelming at first. Take
 your time to read and understand each pattern. If something appears
 confusing, search for online tutorials or ask for help from experienced
 crocheters.
- Difficulty counting stitches: Losing track of your stitches is a common occurrence. Use stitch markers or count out loud as you work to ensure accuracy.

Remember, learning to crochet takes time and practice. Be patient with yourself, and don't be discouraged by mistakes. Keep practicing, and soon you'll be able to create beautiful crochet pieces that showcase your skills and creativity.

Crochet is a rewarding craft that offers endless possibilities for creativity. With dedication and practice, you can become a skilled crocheter and bring your unique vision to life through your projects. Use this beginner's guide as a roadmap to learn the basics of crochet, master essential stitches, and develop your skills further.

Now, gather your tools, pick up your crochet hook, and let your imagination run wild. Happy crocheting!

Crochet for beginners guide



Crochet for beginners guide, how to crochet, crocheting stitches, learn to crochet

by Dancing Dolphin Patterns(Kindle Edition)

Language : English
File size : 16223 KB
Text-to-Speech : Enabled
Screen Reader : Supported
Enhanced typesetting : Enabled
Print length : 68 pages



Crochet for beginners guide, how to crochet, crocheting stitches, learn to crochet


You will get a PDF file with

- 15 lessons of written instruction in English with many photos
- 3 stitch patterns



Discover the Success Story of Robert Smallwood - The Online Business Guru

Have you ever wondered how some individuals achieve massive success in the world of online business? One such person is Robert Smallwood, an entrepreneur who has...




Superheavy Making And Breaking The Periodic Table

Throughout history, mankind has always been fascinated by the pursuit of knowledge and discovery. One area that has captivated the minds of scientists and researchers for...




Adaptable Tactics For The Modern Game

The modern game of football is characterized by its dynamic and fastpaced nature. In order to succeed in this highly competitive environment, it is essential for...



Discover the Joy of Learning Quilting Skills and Techniques Through Engaging Projects

Are you ready to embark on a creative journey that combines art, passion, and functionality? Quilting, an age-old craft that has been passed down through...



The Olympic Dream: Matt Christopher's Incredible Journey

Are you ready for an inspiring story that will leave you on the edge of your seat? Brace yourself as we take you on an extraordinary journey through the life of...



German Army And Waffen SS: The Last Battles In The West 1945 Tankcraft 13

As history buffs and military enthusiasts, it is impossible not to be fascinated by the German Army and Waffen SS during the final battles in the...



Through Fields, Forests, And Mountains: Exploring the Magnificent Landscapes of Hungary and Romania

Picture yourself embarking on an awe-inspiring journey, surrounded by lush green meadows, dense forests, and majestic mountains. Hungary and Romania, two countries located in...



The Colonization Of Mars: A Most Mysterious Journey

Ever since the dawn of human civilization, the idea of exploring and colonizing other planets has captivated our imagination. While our collective fascination rests heavily...