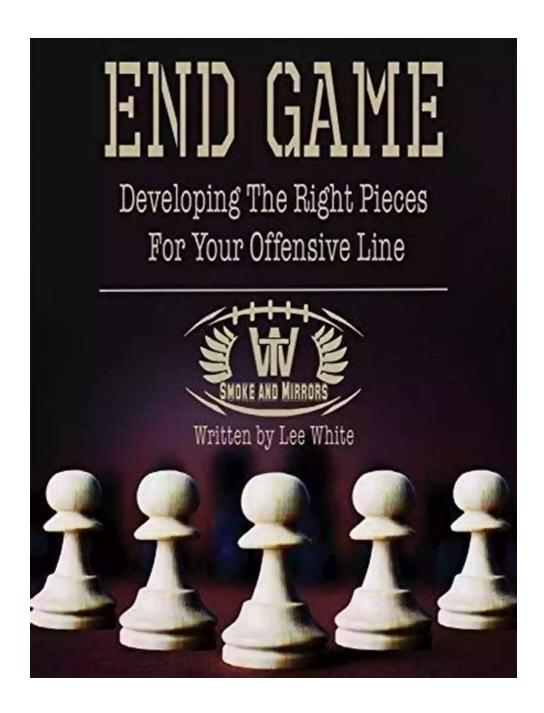
Developing The Right Pieces For Your Offensive Line




When it comes to building a successful football team, having a reliable and strong offensive line is essential. The offensive line is responsible for protecting the quarterback, creating running lanes for the backs, and dictating the tempo of the

game. With the right pieces in place, your team can dominate the line of scrimmage and control the flow of the game.

The Importance of a Solid Offensive Line

The offensive line is often referred to as the "unsung heroes" of football. While the spotlight may be on the skill positions, it is the offensive line that does the dirty work in the trenches. A strong offensive line can neutralize the opposing team's pass rush, allowing the quarterback time to find open receivers downfield. Additionally, a dominant offensive line can create running lanes and open up holes for the running backs to exploit.



End Game: Developing the Right Pieces for your

Offensive Line by Stan Walker(Kindle Edition)

★ ★ ★ ★ ★ 4.7 out of 5 Language : English File size : 23099 KB Text-to-Speech : Enabled Screen Reader : Supported Enhanced typesetting: Enabled Word Wise : Enabled Print length : 132 pages Lending : Enabled



Without a solid offensive line, even the most talented quarterbacks and running backs can struggle. They won't have the necessary time or space to make the plays they are capable of. Therefore, it is crucial for any football team to prioritize the development and maintenance of a strong offensive line.

Key Traits for Offensive Linemen

Building a successful offensive line starts with identifying players who possess the key traits necessary for the position. While size and strength are important, there are several other characteristics that make a great offensive lineman.

1. Technique

Offensive linemen need to have excellent technique to be effective. This includes proper footwork, hand placement, and leverage. Good technique allows linemen to maintain balance and control while engaging with opposing defensive players.

2. Intelligence

Offensive linemen often need to make split-second decisions on blocking assignments and adjustments based on the defensive schemes they face. Intelligence and football IQ are crucial for understanding complex offensive schemes and recognizing defensive fronts.

3. Physicality

While technique and intelligence are important, offensive linemen also need to be physical. They need to have the strength and power to engage with defenders and drive them off the line of scrimmage. This physicality can set the tone for the entire offense.

4. Communication

A successful offensive line requires strong communication among its members. Linemen must be able to effectively communicate assignments and make split-second decisions together. This cohesion is essential for successfully executing blocks and protecting the quarterback.

Developing Offensive Line Talent

Developing a strong offensive line involves a combination of recruiting talent and proper coaching and training. Here are some strategies to consider:

1. Talent Evaluation

Identifying potential offensive line talent starts with evaluating size, athleticism, and technique. Look for players who have the physical tools and natural ability to excel in the position. Additionally, assess their passion for the game and willingness to work hard and improve.

2. Coaching and Training

Once you have identified talented offensive linemen, it is crucial to provide them with proper coaching and training. This includes teaching and refining their technique, developing their strength and athleticism, and providing them with a thorough understanding of offensive schemes and blocking assignments.

3. Team Bonding

Developing a strong offensive line requires more than just individual talent.

Building cohesion and camaraderie among the linemen is vital. Team bonding activities and fostering a supportive team culture can help linemen develop trust and chemistry with one another.

4. Game Preparation

Practice and film study are essential for offensive linemen to develop their skills and knowledge of the game. Focus on identifying opponents' tendencies, studying successful offensive line techniques, and implementing effective game plans for each matchup.

Developing the right pieces for your offensive line is crucial for building a successful football team. By identifying players with the necessary traits,

providing proper coaching and training, promoting team bonding, and preparing them for each game, you can develop a dominant offensive line that will give your team an advantage on the field.



End Game: Developing the Right Pieces for your Offensive Line by Stan Walker(Kindle Edition)

★★★★★ 4.7 out of 5
Language : English
File size : 23099 KB
Text-to-Speech : Enabled
Screen Reader : Supported
Enhanced typesetting: Enabled
Word Wise : Enabled
Print length : 132 pages

Lending



: Enabled

We want you to be successful coaching Offensive line. We have written this OL drill manual to help as many facets of your coaching as possible. After coaching for 14 years and my other Smoke and Mirrors coaches with 22 and 30 years experience, we have done hundreds of drills over the years these are just a few. We have narrowed our field down to about 30 almost everyday drills. Some drills are exclusive to our Smoke and mirrors Wing-T offense, or wingT offenses in general. Some drills we used in our spliback veer playing days at Carson Newman, and We also coached the splitback veer for a few years, as well as fun n gun shotgun zone and later power I. We have also ran these drills with every shape player, small and large, in high school football and In youth leagues, pop werner.

It contains our football philosophy, what we look for in a lineman, how we organize practice and maximize reps, and even how we grade players. Illustrated


drills with detailed instructions for ALL our drills. Explanations of why we do each drill. Detailed diagrams to help you set up drills. Tips and explanations to help streamline practice and eliminate wasted time. Coaching Points to remember during instruction.

Any offense you run can utilize some drills or aspects from our manual.



Discover the Success Story of Robert Smallwood - The Online Business Guru

Have you ever wondered how some individuals achieve massive success in the world of online business? One such person is Robert Smallwood, an entrepreneur who has...



Superheavy Making And Breaking The Periodic Table

Throughout history, mankind has always been fascinated by the pursuit of knowledge and discovery. One area that has captivated the minds of scientists and researchers for...




Adaptable Tactics For The Modern Game

The modern game of football is characterized by its dynamic and fastpaced nature. In order to succeed in this highly competitive environment, it is essential for...



Discover the Joy of Learning Quilting Skills and Techniques Through Engaging Projects

Are you ready to embark on a creative journey that combines art, passion, and functionality? Quilting, an age-old craft that has been passed down through...




The Olympic Dream: Matt Christopher's Incredible Journey

Are you ready for an inspiring story that will leave you on the edge of your seat? Brace yourself as we take you on an extraordinary journey through the life of...



German Army And Waffen SS: The Last Battles In The West 1945 Tankcraft 13

As history buffs and military enthusiasts, it is impossible not to be fascinated by the German Army and Waffen SS during the final battles in the...



Through Fields, Forests, And Mountains: Exploring the Magnificent Landscapes of Hungary and Romania

Picture yourself embarking on an awe-inspiring journey, surrounded by lush green meadows, dense forests, and majestic mountains. Hungary and Romania, two countries located in...



The Colonization Of Mars: A Most Mysterious Journey

Ever since the dawn of human civilization, the idea of exploring and colonizing other planets has captivated our imagination. While our collective fascination rests heavily...