# Discover the Mesmerizing Dancing Dolphin Wall Clock Plastic Canvas Pattern




If you are a fan of both dolphins and the art of plastic canvas crafting, then you are in for a treat! We are thrilled to introduce you to the enchanting Dancing Dolphin Wall Clock Plastic Canvas Pattern. This unique and captivating pattern allows you to create a beautiful wall clock featuring graceful dolphins in their

natural habitat. Get ready to dive into a world of creativity and beauty with this mesmerizing project.

### Why Choose the Dancing Dolphin Wall Clock Plastic Canvas Pattern?

When it comes to plastic canvas patterns, the Dancing Dolphin Wall Clock stands out from the rest. Here are a few reasons why this pattern should be at the top of your crafting list:



#### **Dancing Dolphin Wall Clock: Plastic Canvas**

**Pattern** by Dancing Dolphin Patterns(Kindle Edition)

★★★★★ 4.7 out of 5
Language : English
File size : 5543 KB
Text-to-Speech : Enabled
Screen Reader : Supported
Print length : 7 pages



- Stunning Design: The design of this wall clock pattern is simply
  breathtaking. The dolphins depicted in the pattern are intricately designed to
  showcase their elegance and playfulness, making it a visually appealing
  piece of artwork to adorn your wall.
- 2. Detailed Instructions: The pattern comes with detailed instructions, including a color chart and stitch diagrams, ensuring that even beginners can tackle this project with ease. The step-by-step instructions will guide you through the process, allowing you to create a dazzling finished product.
- 3. **Customization Options:** One of the best things about this pattern is the freedom to customize it to match your own personal style. You can choose

different color combinations for the dolphins or add embellishments like sequins or beads to make the design truly unique.

4. Functional Art: Not only is this pattern a work of art, but it also serves a practical purpose as a functional wall clock. Hang it in your living room, bedroom, or even your office to add a touch of elegance and whimsy to your space. The clock mechanism is easy to install, and the end result is a beautiful timepiece that will be enjoyed for years to come.

#### **How to Get Started:**

Before you dive into this exciting project, here's a step-by-step guide on how to get started with the Dancing Dolphin Wall Clock:

#### **Materials Needed:**


- Plastic canvas (size and count as specified in the pattern)
- Yarn or thread in various colors
- Plastic canvas needle
- Clock mechanism
- Seguins, beads, or other embellishments (optional)

#### Instructions:

- 1. Gather all the materials mentioned above.
- 2. Print out the Dancing Dolphin Wall Clock Plastic Canvas Pattern.
- 3. Cut the plastic canvas according to the measurements provided in the pattern.

- 4. Follow the color chart and stitch diagrams to create the dolphins and other elements of the design. Use the plastic canvas needle and yarn or thread to stitch the pattern.
- 5. Personalize your design by adding sequins, beads, or any other embellishments you desire.
- 6. Once you have completed the stitching and added any extra touches, carefully attach the clock mechanism to the back of the plastic canvas.
- 7. Hang your Dancing Dolphin Wall Clock on a sturdy wall hook or nail, and enjoy the beauty it brings to your space.

The Dancing Dolphin Wall Clock Plastic Canvas Pattern is a delightful project that combines the beauty of dolphins with the art of plastic canvas. With its stunning design, detailed instructions, and customization options, this pattern offers a wonderful opportunity to showcase your creativity and create a stunning piece of functional art. So, grab your plastic canvas, gather your materials, and get ready to dive into a mesmerizing world of crafting with the Dancing Dolphin Wall Clock Plastic Canvas Pattern!



### **Dancing Dolphin Wall Clock: Plastic Canvas**

Pattern by Dancing Dolphin Patterns(Kindle Edition)

★★★★★ 4.7 out of 5
Language : English
File size : 5543 KB
Text-to-Speech : Enabled
Screen Reader : Supported
Print length : 7 pages



This unique dolphin trimmed clock measures 9x9 inches. It will please dolphin and lighthouse lovers too. What a great Christmas gift idea. Clock mechanism is not included, but is widely available. You can search for DIY clock kit, or clock movement kit to find this item. Stitch using 7 count plastic canvas mesh and medium or worsted weight yarn.


Plastic canvas is a variation of needlepoint and other canvas work crafts, such as embroidery. Our patterns are designed to use acrylic or wool based yarns in medium or worsted weights. Because plastic canvas mesh is so rigid, it is perfect for creating 3-dimensional objects such as tissue box covers, small jewelry and trinket boxes, handbags, magnets, dolls, vases, napkin holders, wind chimes and many other types of both decorative and useful items. Dancing Dolphin Patterns have full instructions, and large full color charts.

Plastic canvas comes in different colors and with various size holes for different thicknesses of yarn. As with any textile canvas, the hole size is called count. For example, 10-count plastic canvas mesh has 10 holes per linear inch. The most common sizes are 5, 7, 10, and 14 count. It is sold most often in sheets; pre-cut shapes are available in circles, triangles and novelty shapes such as butterflies, hearts, and stars. Our patterns are designed using 7 count plastic canvas mesh.



### Discover the Success Story of Robert Smallwood - The Online Business Guru

Have you ever wondered how some individuals achieve massive success in the world of online business? One such person is Robert Smallwood, an entrepreneur who has...




### **Superheavy Making And Breaking The Periodic Table**

Throughout history, mankind has always been fascinated by the pursuit of knowledge and discovery. One area that has captivated the minds of scientists and researchers for...




### **Adaptable Tactics For The Modern Game**

The modern game of football is characterized by its dynamic and fastpaced nature. In order to succeed in this highly competitive environment, it is essential for...




## Discover the Joy of Learning Quilting Skills and Techniques Through Engaging Projects

Are you ready to embark on a creative journey that combines art, passion, and functionality? Quilting, an age-old craft that has been passed down through...




# The Olympic Dream: Matt Christopher's Incredible Journey

Are you ready for an inspiring story that will leave you on the edge of your seat? Brace yourself as we take you on an extraordinary journey through the life of...




### German Army And Waffen SS: The Last Battles In The West 1945 Tankcraft 13

As history buffs and military enthusiasts, it is impossible not to be fascinated by the German Army and Waffen SS during the final battles in the...



# Through Fields, Forests, And Mountains: Exploring the Magnificent Landscapes of Hungary and Romania

Picture yourself embarking on an awe-inspiring journey, surrounded by lush green meadows, dense forests, and majestic mountains. Hungary and Romania, two countries located in...



# The Colonization Of Mars: A Most Mysterious Journey

Ever since the dawn of human civilization, the idea of exploring and colonizing other planets has captivated our imagination. While our collective fascination rests heavily...