### **How To Draw Shoe Houses For Kids**



Are you looking for a fun and creative drawing activity to engage your kids? Why not try drawing shoe houses! Shoe houses are imaginative and exciting, capturing the attention of children with their unique design. In this step-by-step tutorial, we will guide you through the process of drawing your very own shoe houses. So grab your pencils and let's get started!


#### **Materials Needed**

- Blank paper
- Pencil

- Eraser
- Colored pencils or markers (optional)

#### **Step 1: Drawing the Outline**

Start by drawing a curved line that resembles the shape of a shoe. You can make it as big or as small as you like, depending on your preference. Make sure to leave some space at the top for the chimney and the entrance to the shoe house.



## How to Draw Shoe Houses for Kids: Step by Step Drawing Book for Kids by Sonia Rai(Kindle Edition)


★★★★★ 4.8 out of 5
Language : English
File size : 31800 KB
Print length : 135 pages
Screen Reader : Supported






#### **Step 2: Adding Details**

Next, add the sole of the shoe by drawing two curved lines that follow the outline of the bottom of the shoe. Then, draw a line across the top of the shoe to create the entrance. You can make it straight or add a slight curve to make it more interesting. Don't forget to add the chimney at the top of the shoe as well.



#### **Step 3: Decoration Time!**

Now it's time to let your creativity shine! Decorate the shoe house however you like. You can draw windows, flowers, or even a pathway leading up to the entrance. Feel free to add any extra details that make your shoe house unique and special.



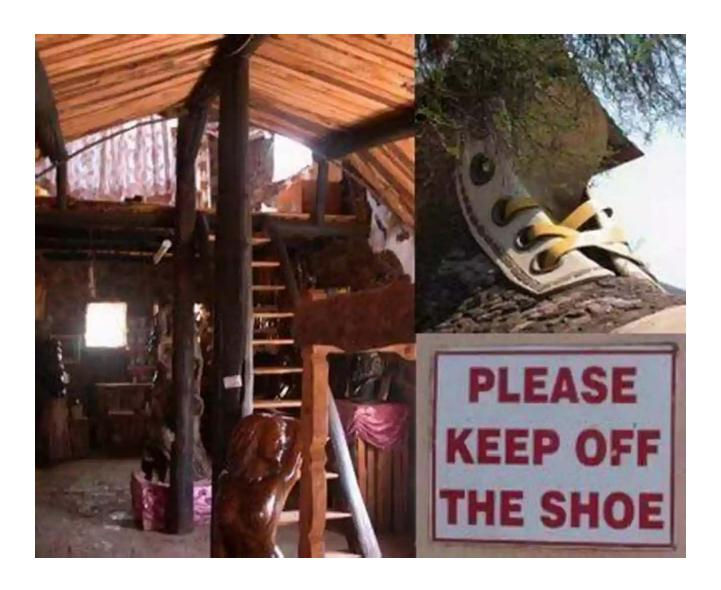
#### **Step 4: Coloring**

If you want to add some color to your shoe house, grab your colored pencils or markers and start coloring! Choose vibrant shades that bring your shoe house to life. You can use any color combination you like, so let your imagination run wild.



**Step 5: Final Touches** 

After you finish coloring, take a step back and admire your masterpiece. If there are any stray pencil lines, use an eraser to clean them up and make your shoe house look even more polished. And there you have it – your very own shoe house!



Drawing shoe houses is a wonderful activity for kids that combines art, imagination, and creativity. It allows children to explore their artistic skills while engaging in a fun project. So why not give it a try? Follow this step-by-step tutorial and watch your child's creativity soar as they create their very own shoe houses!

## How to Draw Shoe Houses for Kids: Step by Step Drawing Book for Kids by Sonia Rai(Kindle Edition)

★★★★★ 4.8 out of 5
Language : English
File size : 31800 KB
Print length : 135 pages



Screen Reader: Supported



How to Draw Shoe Houses for Kids includes 33 Shoe Houses in easy step by step drawings. These drawing tutorials are very easy and simple for kids and adults.

An easy way to teach drawing skills for any age group. At the end of each tutorial a practice page is included in paperback edition with and with grid to make it easier to copy the drawing.



## Discover the Success Story of Robert Smallwood - The Online Business Guru

Have you ever wondered how some individuals achieve massive success in the world of online business? One such person is Robert Smallwood, an entrepreneur who has...




## Superheavy Making And Breaking The Periodic Table

Throughout history, mankind has always been fascinated by the pursuit of knowledge and discovery. One area that has captivated the minds of scientists and researchers for...



#### **Adaptable Tactics For The Modern Game**

The modern game of football is characterized by its dynamic and fastpaced nature. In order to succeed in this highly competitive environment, it is essential for...



## Discover the Joy of Learning Quilting Skills and Techniques Through Engaging Projects

Are you ready to embark on a creative journey that combines art, passion, and functionality? Quilting, an age-old craft that has been passed down through...



# The Olympic Dream: Matt Christopher's Incredible Journey

Are you ready for an inspiring story that will leave you on the edge of your seat? Brace yourself as we take you on an extraordinary journey through the life of...



## German Army And Waffen SS: The Last Battles In The West 1945 Tankcraft 13

As history buffs and military enthusiasts, it is impossible not to be fascinated by the German Army and Waffen SS during the final battles in the...



# Through Fields, Forests, And Mountains: Exploring the Magnificent Landscapes of Hungary and Romania

Picture yourself embarking on an awe-inspiring journey, surrounded by lush green meadows, dense forests, and majestic mountains. Hungary and Romania, two countries located in...



## The Colonization Of Mars: A Most Mysterious Journey

Ever since the dawn of human civilization, the idea of exploring and colonizing other planets has captivated our imagination. While our collective fascination rests heavily...