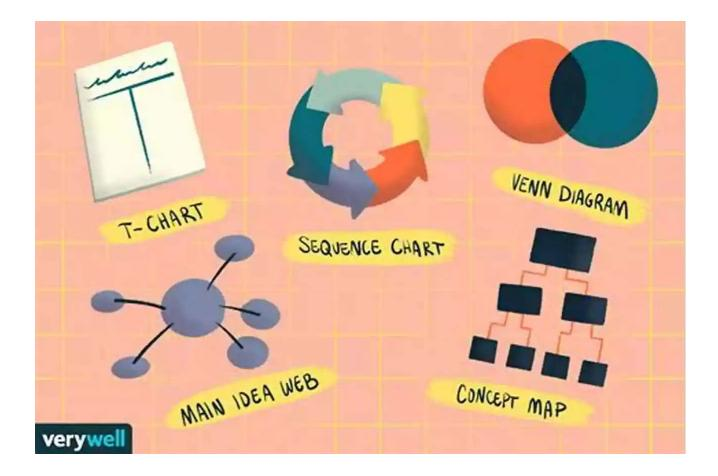

The Teacher Big Of Graphic Organizers



Graphic organizers have become an indispensable tool in the world of education. These visual aids help students organize information, enhance critical thinking skills, and improve comprehension. In this article, we will explore the tremendous impact graphic organizers have on teaching and learning, and how teachers can effectively utilize them in the classroom.

The Versatility of Graphic Organizers

Graphic organizers come in various forms, such as charts, diagrams, timelines, and concept maps. They can be used to represent relationships between ideas, categorize information, or outline content. The flexibility of these visual tools allows teachers to adapt them to different subjects and learning objectives.



The Teacher's Big Book of Graphic Organizers: 100 Reproducible Organizers that Help Kids with Reading, Writing, and the Content Areas

by Katherine S. McKnight(1st Edition, Kindle Edition)

4.6 out of 5

Language : English

File size : 14534 KB

Text-to-Speech : Enabled

Screen Reader : Supported

Enhanced typesetting : Enabled

Word Wise : Enabled

Print length : 379 pages Lending : Enabled



Benefits of Graphic Organizers

- 1. Improved Understanding: Graphic organizers help students visualize complex concepts, enabling them to better understand and retain information.
- 2. Enhanced Critical Thinking: By organizing thoughts and ideas into a visual format, graphic organizers stimulate analytical thinking and encourage students to delve deeper into the subject matter.
- 3. Increased Engagement: The visual appeal of graphic organizers captures students' attention and helps them connect with the content on a more personal level.
- 4. Effective Communication: Graphic organizers facilitate effective communication by providing a structured platform for sharing ideas and information.

5. Simplified Information Processing: By breaking down information into smaller, manageable chunks, graphic organizers support students in processing complex ideas with ease.

Using Graphic Organizers in the Classroom

- 1. Pre-Reading and Pre-Writing Activities: Before diving into a new topic or reading an article, graphic organizers can be used to activate prior knowledge and help students make predictions.
- 2. Note Taking: Graphic organizers serve as excellent tools for organizing and summarizing key points during lectures or while reading.
- 3. Brainstorming: Whether for an essay, project, or group discussion, graphic organizers foster brainstorming and idea generation.
- 4. Comparing and Contrasting: Graphic organizers make it easier for students to identify similarities and differences between two or more concepts, topics, or characters.
- 5. Sequencing: Graphic organizers with timelines or flowcharts can be used to outline events or processes in a chronological order.


Tips for Creating Effective Graphic Organizers

- 1. Keep it Simple: Avoid cluttering the graphic organizer with excessive information. It should be visually appealing and easy to grasp.
- 2. Use Color and Visuals: Incorporating colors and visuals helps create a more engaging and memorable graphic organizer.

- 3. Offer Variety: Different students have different learning styles, so provide a variety of graphic organizers to cater to different preferences.
- 4. Provide Guidance: Introduce the graphic organizer and its purpose, guiding students on how to effectively fill it out and use it as a study tool.
- 5. Encourage Creativity: Allow students to personalize and add their own artistic touches to the graphic organizers, as this fosters ownership and boosts motivation.

Graphic organizers have revolutionized the way teachers facilitate learning in the classroom. Their versatility and numerous benefits make them an essential tool for promoting understanding, critical thinking, and improved communication among students. By using graphic organizers effectively, teachers can empower their students and enhance the overall educational experience.

Keywords: graphic organizers, teaching, learning, information organization, classroom



The Teacher's Big Book of Graphic Organizers: 100 Reproducible Organizers that Help Kids with Reading, Writing, and the Content Areas

by Katherine S. McKnight(1st Edition, Kindle Edition)

★★★★★ 4.6 out of 5
Language : English
File size : 14534 KB
Text-to-Speech : Enabled
Screen Reader : Supported
Enhanced typesetting : Enabled
Word Wise : Enabled

Print length : 379 pages
Lending : Enabled



Tap into the power of graphic organizers for classroom success

Veteran educator and NCTE trainer Katherine McKnight shows how students can use graphic organizers as an important tool to organize new information. Providing a visual representation that uses symbols to express ideas, concepts, and convey meaning, graphic organizers help to depict relationships between facts, terms, and ideas. The author demonstrates how graphic organizers have proven to be a powerful teaching and learning strategy.

- Includes 100 graphic organizers-more than any comparable book
- Included graphic organizers can be used before-, during-, and after-learning activities across the content areas
- Contains easy-to-follow instructions for teachers on how to use and adapt the book's graphic organizers
- Offers strategies for teachers to create their own graphic organizers for different grade levels

The author Katherine McKnight is a noted literacy educator.



Discover the Success Story of Robert Smallwood - The Online Business Guru

Have you ever wondered how some individuals achieve massive success in the world of online business? One such person is Robert Smallwood, an entrepreneur who has...



Superheavy Making And Breaking The Periodic Table

Throughout history, mankind has always been fascinated by the pursuit of knowledge and discovery. One area that has captivated the minds of scientists and researchers for...



Adaptable Tactics For The Modern Game

The modern game of football is characterized by its dynamic and fastpaced nature. In order to succeed in this highly competitive environment, it is essential for...



Discover the Joy of Learning Quilting Skills and Techniques Through Engaging Projects

Are you ready to embark on a creative journey that combines art, passion, and functionality? Quilting, an age-old craft that has been passed down through...



The Olympic Dream: Matt Christopher's Incredible Journey

Are you ready for an inspiring story that will leave you on the edge of your seat? Brace yourself as we take you on an extraordinary journey through the life of...



German Army And Waffen SS: The Last Battles In The West 1945 Tankcraft 13

As history buffs and military enthusiasts, it is impossible not to be fascinated by the German Army and Waffen SS during the final battles in the...



Through Fields, Forests, And Mountains: Exploring the Magnificent Landscapes of Hungary and Romania

Picture yourself embarking on an awe-inspiring journey, surrounded by lush green meadows, dense forests, and majestic mountains. Hungary and Romania, two countries located in...



The Colonization Of Mars: A Most Mysterious Journey

Ever since the dawn of human civilization, the idea of exploring and colonizing other planets has captivated our imagination. While our collective fascination rests heavily...