The Violin in 5ths: Developing Intonation and Sound

When it comes to playing the violin, two essential aspects a musician must master are intonation and sound. These elements greatly influence the quality of music produced and are crucial for any violinist aiming to achieve excellence. In this article, we will explore a unique method known as "The Violin in 5ths" that can help violinists enhance their intonation skills and achieve a beautiful sound.

Understanding Intonation

Intonation refers to the accuracy of pitch and the correct placement of notes on the violin fingerboard. Maintaining proper intonation ensures that the violinist hits the desired pitch and stays in tune with other musicians during ensemble performances. Inadequate intonation can disrupt harmony and dampen the overall musical experience for both the performer and the audience.

The Role of Sound

The sound produced by a violin depends on numerous factors, including the violinist's bowing technique, finger pressure, and the instrument's setup.

Achieving a rich and resonant sound requires careful control and manipulation of these factors. It is essential to develop a strong understanding of your instrument and how to bring out its inherent qualities.



The Violin in 5ths: Developing Intonation and

Sound by Rodney Friend(Kindle Edition)

★★★★★ 4.3 out of 5
Language: English
File size: 20648 KB
Screen Reader: Supported
Print length: 44 pages



What is "The Violin in 5ths" Technique?

"The Violin in 5ths" is a practice method that involves shifting from playing in the traditional violin tuning of fifths (G, D, A, and E strings) to a new tuning pattern that uses fifths between all strings. This shifts the intervals between strings but allows for greater ease in certain key signatures. The technique allows the violinist to explore new tonal possibilities and improve intonation across different keys.

Developing Intonation with "The Violin in 5ths"

Practicing with "The Violin in 5ths" technique can greatly improve a violinist's intonation skills. Shifting between the traditional fifths tuning and the new fifths-based tuning pattern helps develop a heightened sense of pitch and an acute awareness of the finger positions. The practice gradually enhances muscle memory, allowing for better control and accuracy when hitting the desired notes.

Enhancing Sound Quality with "The Violin in 5ths"

The technique also contributes to improving sound quality. By exploring different tonal possibilities and understanding the unique characteristics of each string, violinists can experiment and develop a more versatile sound palette. The shift to fifths-based tuning can unlock new resonances and harmonics, leading to a richer and more professional sound.

Implementing "The Violin in 5ths" Technique

Implementing "The Violin in 5ths" technique requires time, dedication, and careful practice. Here are some key steps to get started:

Step 1: Familiarize Yourself with the New Tuning

Begin by learning the new tuning pattern. Take time to understand the intervals between the strings and how it differs from the traditional tuning. Practice adjusting your finger positions accordingly to produce the desired notes.

Step 2: Start with Simple Melodies

Choose simple melodies or exercises that you are already familiar with and begin practicing them using the new tuning pattern. Focus on maintaining accurate intonation and exploring the sound differences compared to the traditional tuning.

Step 3: Gradually Introduce Challenging Pieces

As you become comfortable with the new tuning, gradually introduce more challenging pieces into your practice routine. This will allow you to further refine your intonation and sound production skills while simultaneously experiencing the benefits of "The Violin in 5ths" technique in a broader musical context.

"The Violin in 5ths" technique offers violinists an innovative approach to developing intonation and enhancing sound quality. By incorporating this practice method into your regular routine, you can elevate your violin playing skills to new heights. Remember, mastering intonation and sound requires patience, perseverance, and consistent practice – embrace the challenge, and let the beautiful sound of your violin resonate!



The Violin in 5ths: Developing Intonation and

Sound by Rodney Friend(Kindle Edition)

★★★★★ 4.3 out of 5
Language : English
File size : 20648 KB
Screen Reader : Supported
Print length : 44 pages



The Violin in 5ths by Professor Rodney Friend is a 48-page workbook consisting of warm-up exercises followed by practice patterns that help violin players cultivate left-hand facility, develop intonation and achieve a better sound. Aimed at intermediary to advanced players, the book also helps master difficult passages frequently encountered in classical violin literature. The best violinists in history have naturally practiced the violin in 5ths, as the instrument itself is tuned in 5ths. However, up until now, this practice had not been formalised as a stand-alone technique that players could integrate into their daily warm-up routines.



Discover the Success Story of Robert Smallwood - The Online Business Guru

Have you ever wondered how some individuals achieve massive success in the world of online business? One such person is Robert Smallwood, an entrepreneur who has...




Superheavy Making And Breaking The Periodic Table

Throughout history, mankind has always been fascinated by the pursuit of knowledge and discovery. One area that has captivated the minds of scientists and researchers for...




Adaptable Tactics For The Modern Game

The modern game of football is characterized by its dynamic and fastpaced nature. In order to succeed in this highly competitive environment, it is essential for...




Discover the Joy of Learning Quilting Skills and Techniques Through Engaging Projects

Are you ready to embark on a creative journey that combines art, passion, and functionality? Quilting, an age-old craft that has been passed down through...



The Olympic Dream: Matt Christopher's Incredible Journey

Are you ready for an inspiring story that will leave you on the edge of your seat? Brace yourself as we take you on an extraordinary journey through the life of...



German Army And Waffen SS: The Last Battles In The West 1945 Tankcraft 13

As history buffs and military enthusiasts, it is impossible not to be fascinated by the German Army and Waffen SS during the final battles in the...



Through Fields, Forests, And Mountains: Exploring the Magnificent Landscapes of Hungary and Romania

Picture yourself embarking on an awe-inspiring journey, surrounded by lush green meadows, dense forests, and majestic mountains. Hungary and Romania, two countries located in...



The Colonization Of Mars: A Most Mysterious Journey

Ever since the dawn of human civilization, the idea of exploring and colonizing other planets has captivated our imagination. While our collective fascination rests heavily...